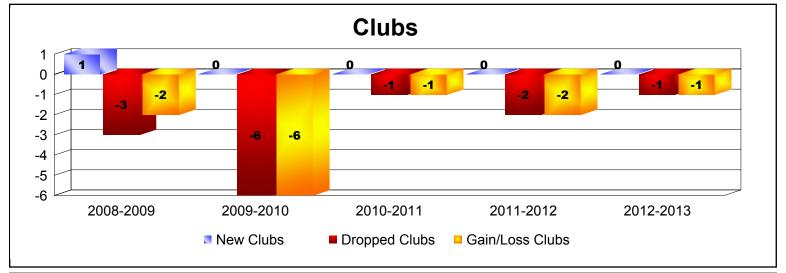
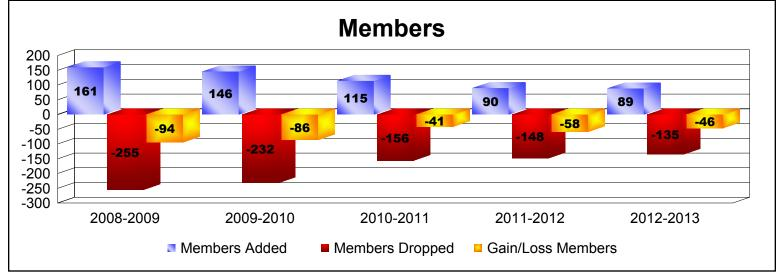
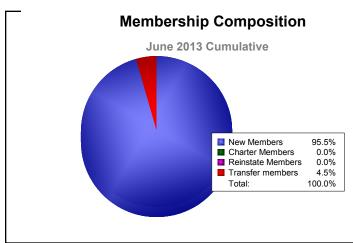
District 17 S

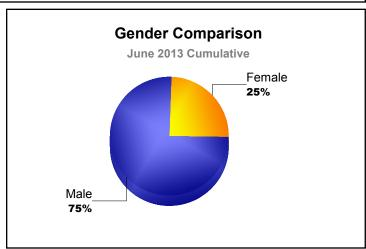
As of June 2013 Cumulative

Year	New Clubs	Dropped Clubs	Gain/ Loss Clubs	New Members	Charter Members	Reinstate Members	Transfer Members	Total Member Added	Total Members Dropped	Gain/ Loss Members
2008-2009	1	-3	-2	110	22	2	27	161	-255	-94
2009-2010	0	-6	-6	116	0	9	21	146	-232	-86
2010-2011	0	-1	-1	96	0	11	8	115	-156	-41
2011-2012	0	-2	-2	72	0	3	15	90	-148	-58
2012-2013	0	-1	-1	85	0	0	4	89	-135	-46
Average	0	-3	-2	96	4	5	15	120	-185	-65









MBR0065 Page 1 of 1 9/12/2013 11:17:55AM